# Rider Experience Metrics Performance Reporting

Data through September of 2020

10/1/2020



#### Why we are here

Provide a high level recap for ridership by mode

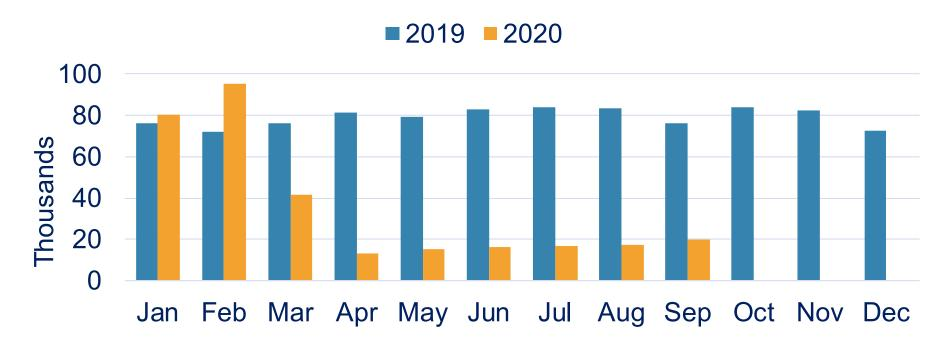
Today we are here to provide information

#### Ridership - Total System





## Average Weekday Ridership Link Light Rail



## Average Weekday Ridership Sounder



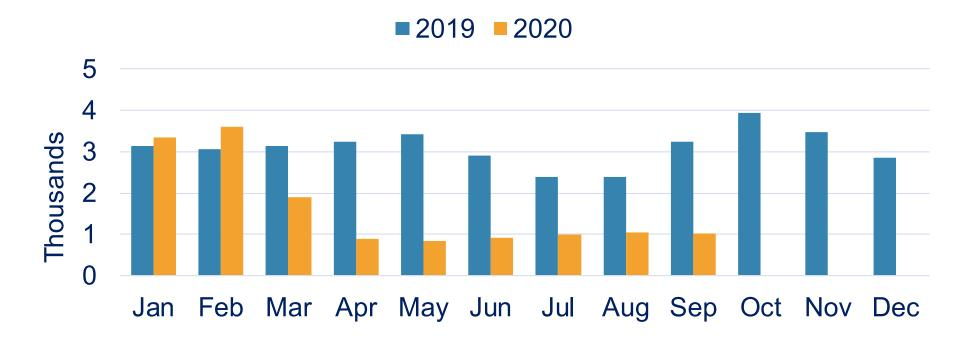


## Average Weekday Ridership ST Express

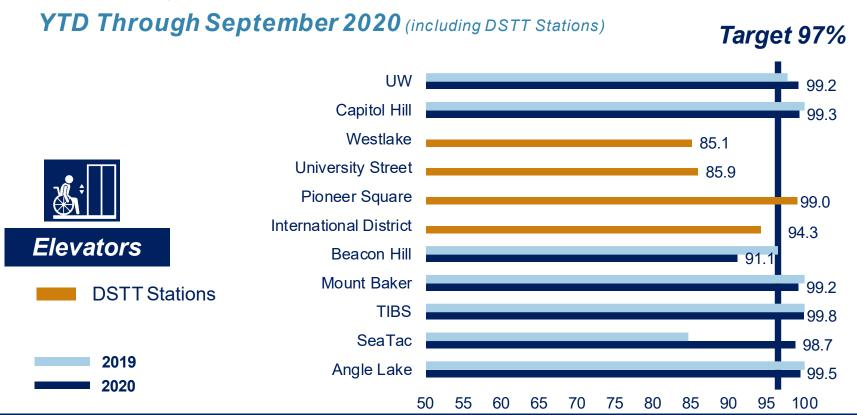




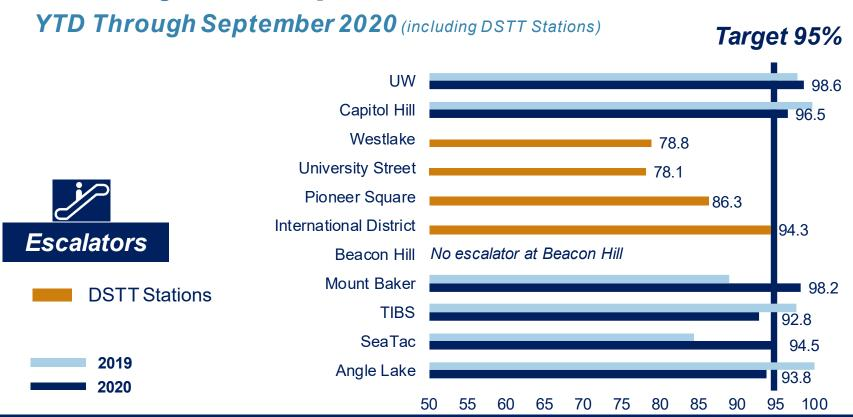
#### Average Weekday Ridership Tacoma Link



#### Conveyance Uptime – Link Elevators



#### Conveyance Uptime – Link Escalators





### Conveyance Uptime – Sounder/ST Express/Garage Elevators



### Thank you.



soundtransit.org



#### Link Passenger Count Dashboard

Home / Ride with us / Link passenger count dashboard

If you are using a mobile device, please rotate to landscape mode for the best experience.

#### Click the train to begin:



Safety is our highest priority at Sound Transit, and during the COVID-19 pandemic we've taken extra steps to help our passengers stay socially distanced while on our trains and buses.

We've also designed a new tool to help you plan your travel based on recent ridership data. While there's no guarantee that any given trip with have lower or higher ridership, these general patterns can help you plan your day for optimal social distancing.

https://www.soundtransit.org/ride-with-us/link-passenger-count-dashboard

